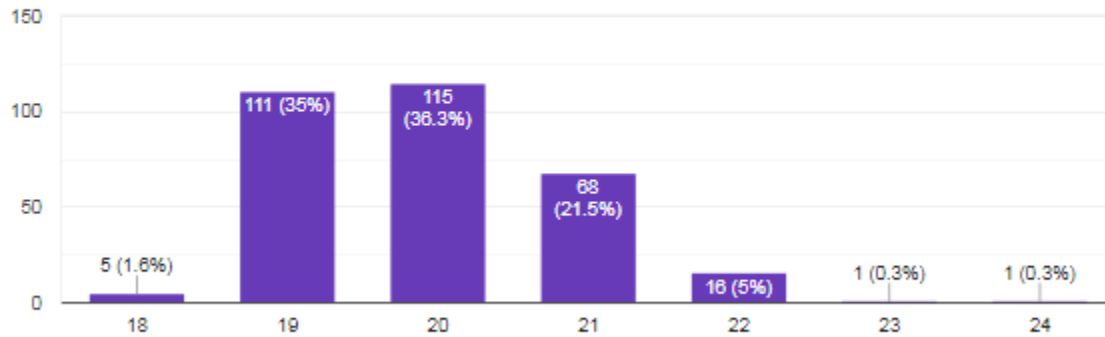


Student Satisfactory Survey 2023-24

Age

 [Copy chart](#)

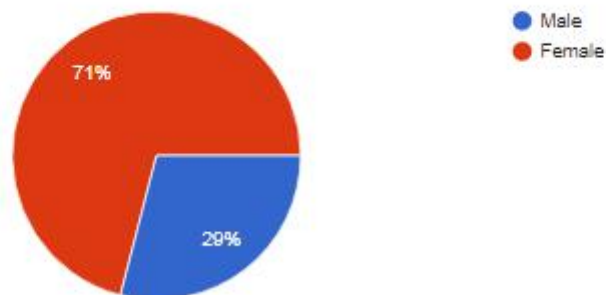
317 responses



Gender

 [Copy chart](#)

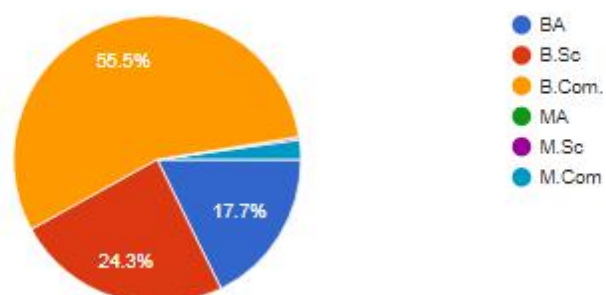
317 responses



Which Programme are you pursuing?

 [Copy chart](#)

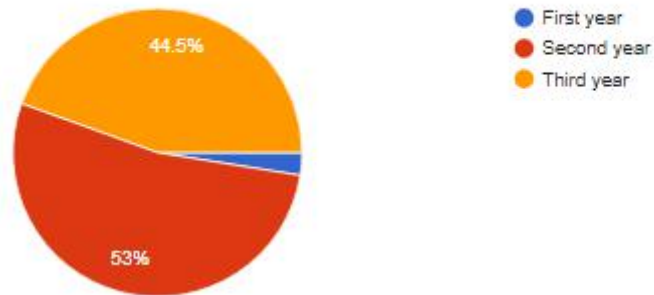
317 responses



Class:

317 responses

 Copy chart



Instructions:

1. How much of the syllabus was covered?

4 – 85 to 100%

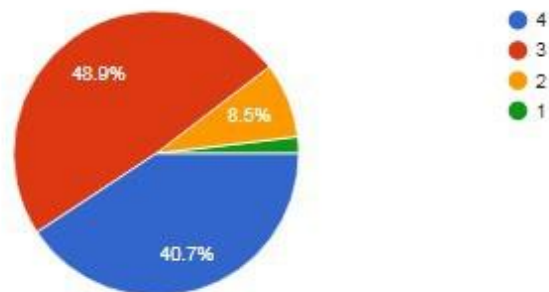
3 – 70 to 84%

2 – 55 to 69%

1 – 30 to 54%

317 responses

 Copy chart

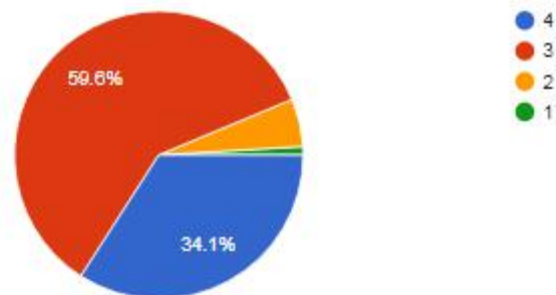


2. How well did the teachers prepare for the classes?

 [Copy chart](#)

- 4 – Thoroughly
- 3 – Satisfactorily
- 2 – Poorly
- 1 – Indifferently

317 responses

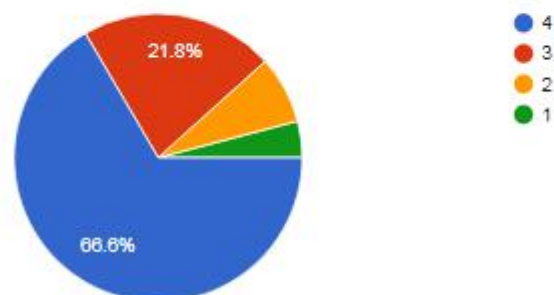


3. How well were the teachers able to communicate?

 [Copy chart](#)

- 4 – Always effective
- 3 – Sometimes effective
- 2 – Just satisfactorily
- 1 – Generally ineffective

317 responses



4. The teacher's approach to teaching can best be described as

4- Excellent

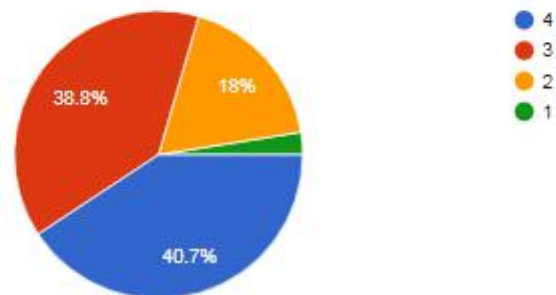
3 - Very good

2 - Good

1 - Fair

317 responses

 [Copy chart](#)



5. Fairness(impartiality) of the internal evaluation process by the teachers.

4 - Always fair

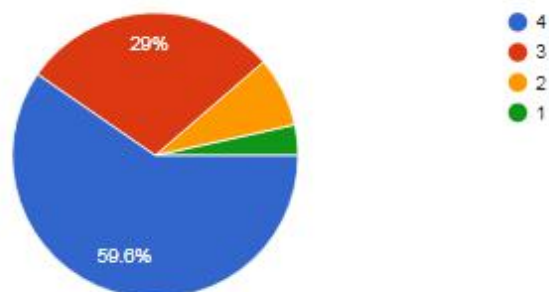
3 - Usually fair,

2 - Sometimes unfair

1 - Usually unfair

317 responses

 [Copy chart](#)



6. The teachers illustrate the concepts through examples and applications.

 [Copy chart](#)

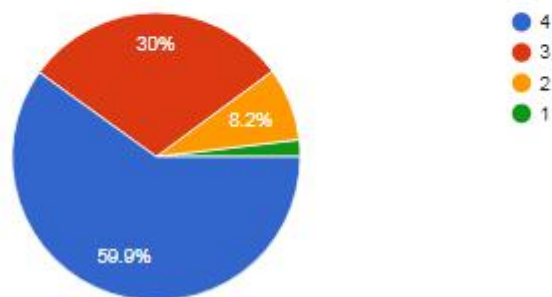
4-Every time

3-Usually

2-Occasionally/Sometimes

1-Rarely

317 responses



7. Teachers are able to identify your weaknesses and help you to overcome them.

 [Copy chart](#)

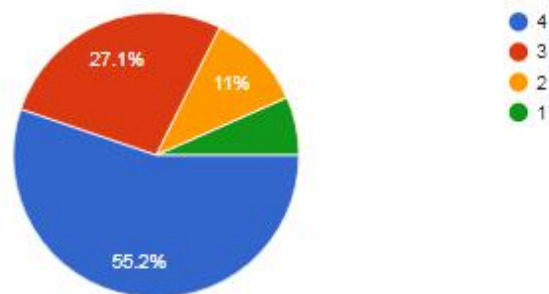
4-Every time

3-Usually

2 - Occasionally/Sometimes

1 - Rarely

317 responses

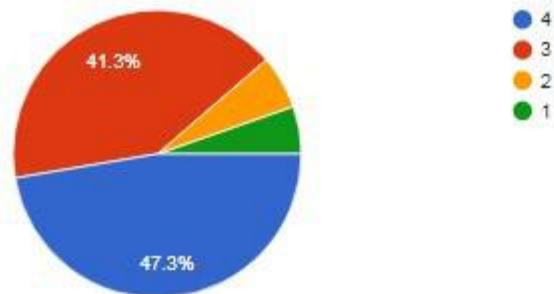


8. Teachers use student centric methods, such as experiential learning, participative learning and problem solving methodologies for enhancing learning experiences.

 [Copy chart](#)

- 4 – To a great extent
- 3 – Moderate
- 2 – Some what
- 1 – Very little

317 responses

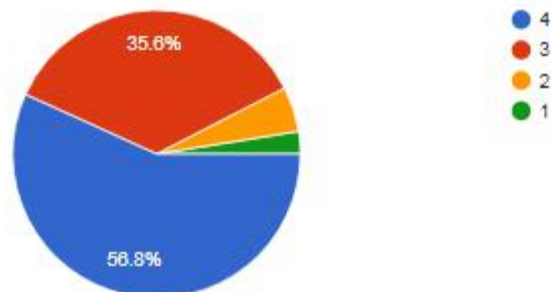


9. Teachers encourage you to participate in extracurricular activities

 [Copy chart](#)

- 4 – Strongly agree
- 3 – Agree
- 2 – Neutral
- 1 – Disagree

317 responses



10. Teachers use ICT tools such as LCD projector, Multimedia, etc. while teaching.

4-Every time

3-Usually

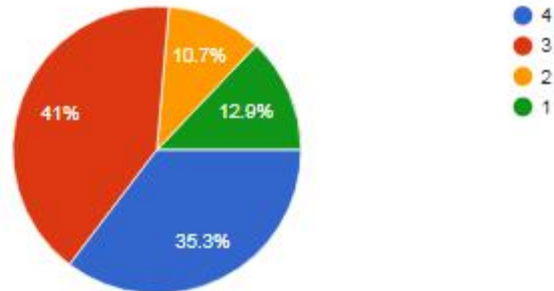
2- Occasionally/Sometimes

1- Rarely

317 responses



Copy
chart



11. Was your performance in assignments discussed with you?

4-Every time

3-Usually

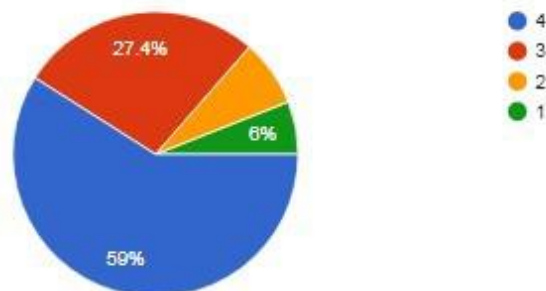
2-Occasionally/Sometimes

1-Rarely

317 responses



Copy chart

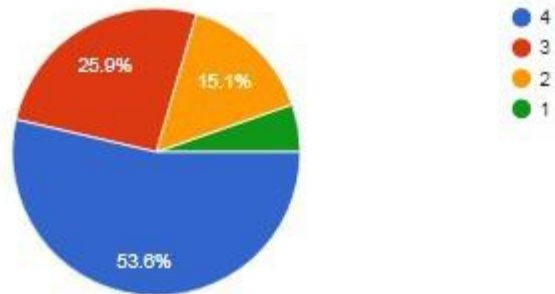


12. The institute takes active interest in promoting internship, student exchange, field visit opportunities for students.

- 4 – Regularly
- 3 – Often
- 2 – Sometimes
- 1 – Rarely

317 responses

[Copy](#)
[chart](#)

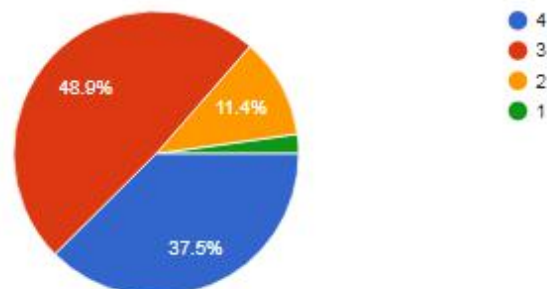


13. The teaching and mentoring process in your institution facilitates you in cognitive, social and emotional growth.

- 4 – Significantly
- 3 – Very well
- 2 – Moderately
- 1 – Marginally

317 responses

[Copy](#)
[chart](#)

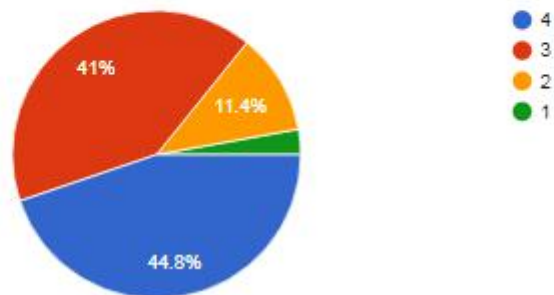


14. The institution provides multiple opportunities to learn and grow.

 [Copy chart](#)

- 4 – Strongly agree
- 3 – Agree
- 2 – Neutral
- 1 – Strongly disagree

317 responses

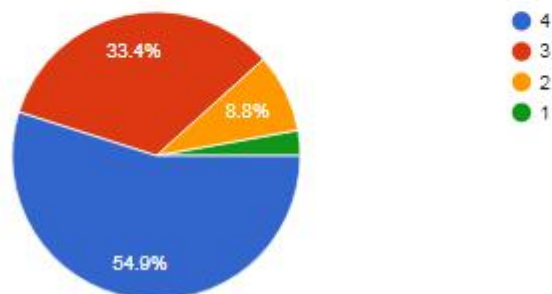


15. Teachers inform you about your expected competencies, course outcomes and programme outcomes.

 [Copy chart](#)

- 4–Every time
- 3–Usually
- 2–Occasionally/Sometimes,
- 1–Rarely

317 responses



16. Your mentor (local Guardian) does a necessary follow-up with an assigned task to you.



Copy
chart

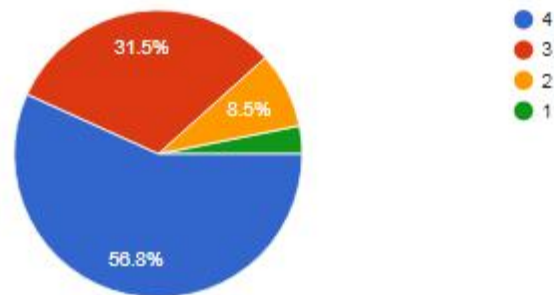
4-Every time

3-Usually

2-Occasionally/Sometimes

1-Rarely

317 responses



17. The teachers identify your strengths and encourage you with providing right level of challenges.



Copy
chart

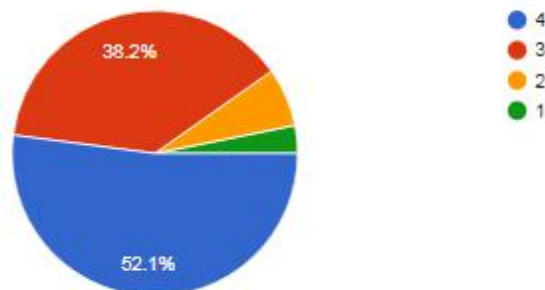
4 - Fully

3 - Reasonably

2 - Partially

1 - Slightly

317 responses



18. The institution makes effort to engage students in the monitoring, review and continuous quality improvement of the teaching learning process.

 [Copy](#)
[chart](#)

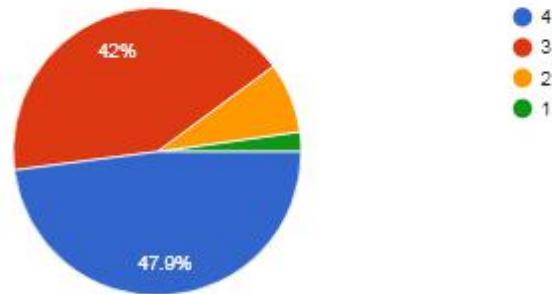
4 – Strongly agree

3 – Agree

2 – Neutral

1 – Disagree

317 responses



19. The overall quality of teaching-learning process in your institute is very good.

 [Copy](#)
[chart](#)

4 – Strongly agree

3 – agree

2 – Neutral

1 – disagree

317 responses

